

















































	SCHEDE TECNICHE / TECHNICAL SPECIFICATIONS	ST124	Autore DST
	NEXT	Rev. 00	Data 06/09/13
			Pag. 1 di 1

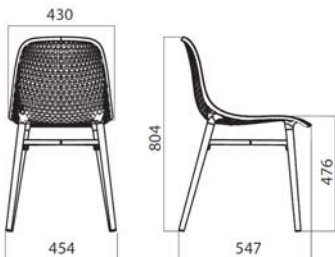


Caratteristiche telaio <i>Frame Specifications</i>	<ul style="list-style-type: none"> Telaio 4 gambe <p>Gambe in legno massello diametro 30mm. Crociera di collegamento gambe in alluminio pressofuso, sezione principale 20x11mm. Fissaggio crociera / gambe mediante 4 viti M5.</p> <ul style="list-style-type: none"> 4 legs frame <p><i>Solid wood legs diametre 30mm. Die cast aluminium connection cross frame, main section 20x11mm. Legs and cross frame connection with 4 screws M5.</i></p>
--	--

Scocca <i>Shell</i>	<ul style="list-style-type: none"> 50% ABS e 50% Policarbonato / 50% ABS e 50% Polycarbonate
-------------------------------	---

Finitura Scocca <i>Shell finishing</i>	<ul style="list-style-type: none"> Scocca ABS – PC / Shell ABS - PC <table border="1" style="width: 100%; text-align: center;"> <tr> <td>Cod. 101</td> <td>Cod. 114</td> <td>Cod. 102</td> <td>Cod. 119</td> <td>Cod. 120</td> <td>Cod. 121</td> <td>Cod. 117</td> </tr> <tr> <td></td> <td></td> <td></td> <td></td> <td></td> <td></td> <td></td> </tr> </table>	Cod. 101	Cod. 114	Cod. 102	Cod. 119	Cod. 120	Cod. 121	Cod. 117							
Cod. 101	Cod. 114	Cod. 102	Cod. 119	Cod. 120	Cod. 121	Cod. 117									
															

Finitura telaio <i>Frame finishing</i>	<ul style="list-style-type: none"> Gambe legno massello faggio naturale / <i>Solid beech frame</i> <table border="1" style="width: 100%; text-align: center;"> <tr> <td></td> </tr> </table> <ul style="list-style-type: none"> Gambe legno massello faggio laccato / <i>Lacquered solid beech frame</i> <table border="1" style="width: 100%; text-align: center;"> <tr> <td>Cod. 101</td> <td>Cod. 114</td> <td>Cod. 102</td> <td>Cod. 119</td> <td>Cod. 120</td> <td>Cod. 121</td> <td>Cod. 117</td> </tr> <tr> <td></td> <td></td> <td></td> <td></td> <td></td> <td></td> <td></td> </tr> </table> <ul style="list-style-type: none"> Crocera alluminio / <i>Aluminium cross frame</i> <table border="1" style="width: 100%; text-align: center;"> <tr> <td></td> </tr> </table>		Cod. 101	Cod. 114	Cod. 102	Cod. 119	Cod. 120	Cod. 121	Cod. 117								
																	
Cod. 101	Cod. 114	Cod. 102	Cod. 119	Cod. 120	Cod. 121	Cod. 117											
																	
																	

Dimensioni <i>Dimension</i>	
---------------------------------------	--